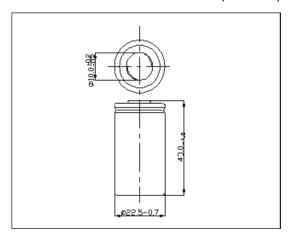
Product Specification X3000SCRPP I #131885

X3000SCRPP

Specifications of single cell

| Nominal voltage | | | 1.2 V | | |
|--|------------------------|----------|--------------------------|-------------------|--|
| Capacity | | | 0.2 C Discharge | 10 C Discharge | |
| | ٨ | /linimum | 300 min | 4.9 min | |
| | | Typical | 310 min | 5.2 min | |
| | Diameter | | mm | | |
| Dimensions | | Diameter | 22.5 ^{-0.7} | | |
| | | Height | 43.0-1.0 | | |
| \\\\-\:\-\\\\\\\\\\\\\\\\\\\\\\\\\\\\\ | | | gram | | |
| vveignt (ap | Weight (approximately) | | | 60.0 | |
| Internal Impedance | | | 6 mΩ (max) | | |
| at 1000 Hz | | | After Charge | | |
| Charge | Standard | | 300 mA (0.1 C) × 15 h | | |
| Charge | Rapid | | 3000 mA (1.0 C) × 1.05 h | | |
| υ | Je | Standard | °C | | |
| Ambient temperature | Charge | Standard | 0°C to 45°C | | |
| | Ò | Rapid | 0°C to | 0°C to 40°C | |
| | Discharge | | -20°C to 50°C | | |
| | Storage | | -20°C to 40°C | | |

Dimensions with tube (unit mm)




Note:

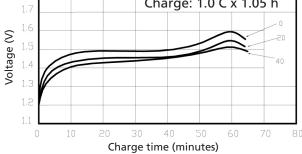
- Nominal capacity, rated at 0.2 C 20°C.
- Average capacity, for reference only.
- Weight and internal impedance are for reference. 3.
- Standard according as IEC of test cycle life.

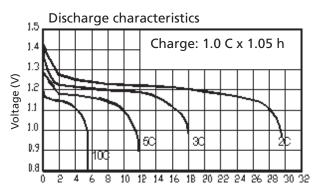
Typical characteristics

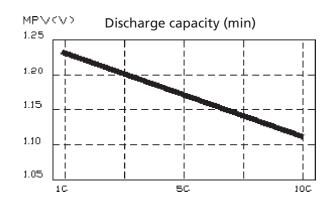




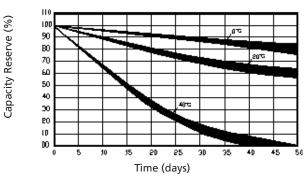








Charge retention curves of Ni-MH cylindrical cell at various storage temperature



Product Specification X3000SCRPP I #131885

1. RATINGS

| Description | Unit | Specification | Condition | |
|--------------------------------|------|--|--|--|
| Nominal Voltage | V | 1.2 | Unit cell | |
| Typical Capacity | min | 5.2 | Discharge at 10 C to 0.8 V | |
| Nominal Capacity | mAh | 3000 | Standard Charge/Discharge | |
| Minimum Capacity | min | 4.9 | Discharge at 10 C to 0.8 V | |
| Standard Charge | mA | 300 (0.1 C) | Ta = 0~40°C | |
| | hour | 15 | (see note) | |
| Fast Charge | mA | 600 (0.2 C)~3000 (1.0 C) with charge termination control | $-\Delta V = 5$ mV/cell Timer cutoff = 105 % input capacity | |
| | hour | 6.0 approx. (0.2 C) 1.05 approx. (1.0 C) | Temp. cutoff = 40~45°C dT/dt = 0.8°C/min (0.5 to 1.0 C); 0.8~1°C/min (1 C) | |
| Trickle Charge | mA | 150 (0.05 C)~300 (0.1 C) | Ta = 0~40°C (see note) | |
| Maximum Discharging Current | А | 30 (Continuous) 50 (Momentary) | $Ta = 0~50^{\circ}C$ 0.8 V/cut off | |
| Storage Temperature | °C | -20~+25 (within 1 year) -20~+30 (within 3 month) -20~+40 (within 1 month) -20~+50 (within 1 week) | * | |
| Typical Weight | g | 60.0 approx. | * | |

2. PERFORMANCE

Before proceed the following tests, the cells should be discharged at 0.2 C to 1.0 V cutoff. Unless otherwise stated, tests should be done within one month of delivery under the following conditions:

Ambient temperature: $20^{\circ}\text{C} \pm 5^{\circ}\text{C}$ Relative Humidity: $65 \pm 20 \%$

Note Standard Charge/Discharge Conditions: Charge: 300 mA (0.1 C) \times 15 h

Discharge: 600 mA (0.2 C) to 1.0 V/cell

| Test | Unit | Specification | Condition | Remarks |
|-------------------------------|-------|--|--|----------------------------|
| Capacity | min | ≥ 4.9 | Discharge at 10 C to 0.8 V/cell | Up to 3 cycles are allowed |
| Average Voltage | V | ≥ 1.10 | Discharge at 10 C to 0.8 V/cell | Up to 3 cycles are allowed |
| Open circuit Voltage (OCV) | V | ≥ 1.25 | Within 1 h after standard charge | Unit cell |
| Internal Impedance (Ri) | mΩ | ≥ 6 | Upon fully charge at 1 kHz | * |
| Low Temperature Discharge | min | ≥ 240 | Standard Charge, Storage: 24 h at 0 ± 2°C 0.2 C discharge at 0 ± 2°C | 1.0 V/cell Cut-off |
| Overcharge | N/A | No conspicuous deformation and/ or leakage | 0.1 C charge for 48 h | * |
| Charge reserve | min | ≥ 180 min | Standard charge Storage: 28 days, Standard discharge (0.2 C) | 1.0 V/cell Cut-off |
| IEC Cycle Life Test | Cycle | ≥ 500 | IEC61951-2(2003)7.4.1.1 | * |

Product Specification X3000SCRPP I #131885

| Humidity | N/A | No leakage | Standard charged, stand for 14 days at 33 \pm 3°C and 80 \pm 5% of relative humidity | * |
|----------------------------|-----|------------------------------------|--|---|
| External Short Circuit | N/A | No fire and no explosion | After standard charge, short-circuit the cell at $20^{\circ}\text{C} \pm 5^{\circ}\text{C}$ until the cell temperature returns to ambient temperature (cross section of the wire or connector should be more than 0.75 mm^2). | * |
| Safety Device Operation | N/A | No explosion | Forced discharge at 0.2 C to a final voltage of 0 V, then the current be increased to 1 C and forced discharge continue for 60 min. | Leakage of electro- lyte and Deforma- tion are acceptable |
| Free falling (drop) | N/A | ΔV < 0.02 V/cell ΔRi < 5 %/cell | Charge at 0.1 C for 16 h, and then leave for 24 h, check battery before/after drop. Height: 50 cm Thickness of wooden board: 30 mm Direction is not specified Test for 3 times | * |

Notes:

- 1. Ta: Ambient Temperature
- 2. Approximate charge time from discharged state, for reference only.
- 3. Please activate the battery once every 3 months according to the following method: Charge at 0.1 C for 15 h, rest 10 min, then discharge with 0.2 C to 1.0 V/cell, rest 10 min, then charge at 0.2 C to 150 min.

3. PRECAUTIONS TO ENSURE THE SAFETY ON BANDING BATTERY:

- 1. Batteries should be charged prior to use.
- 2. When using a new battery for the first time or after long term storage, please fully charge the battery before use.
- 3. For charging methods please reference to our technical handbook.
- 4. Use the correct charger for Ni-Cd or Ni-MH batteries.
- 5. Do not reverse charge batteries.
- 6. Do not short circuit batteries, permanent damage to batteries may result.
- 7. Do not incinerate or mutilate batteries, may burst or release toxic material.
- 8. Do not solder directly to cells or batteries.
- 9. Do not subject batteries to adverse condition such as extreme temperature, deep cycling and excessive overcharge/overdischarge.
- 10. Store batteries in a cool dry place.
- 11. Do not mix XCell batteries with other battery brands or batteries of a different chemistry such as alkaline and zinc carbon.
- 12. Do not mix new batteries in use with semi-used batteries, overdischarge may occur.
- 13. Avoid batteries being used in an airtight compartment. Ventilation should be provided inside the battery compartment; otherwise batteries may generate hydrogen gas, which could cause an explosion if exposed to an ignition source.
- 14. When connecting a battery pack to a charger, ensure correct polarity.
- 15. If find any noise, excessive temperature or leakage from a battery, please stop its use.
- 16. When the battery is hot, please do not touch it and handle it, until it has cooled down.
- 17. Do not remove the outer sleeve from a battery pack nor cut into its housing.
- 18. When find battery power down during use, please switch off the device to avoid overdischarge.
- 19. When not using a battery, disconnect it from the device.
- 20. Unplug a battery by holding the connector itself and not by pulling at its cord.
- 21. After use, if the battery is hot, before recharging it, allow it to cool in a well-ventilated place out of direct sunlight.
- 22. Never put a battery into water or seawater.
- 23. During long term storage, battery should be charged and discharged once every half a year.
- 24. Do not attempt to take batteries apart or subject them to pressure or impact. Heat may be generated or fire may result. The alkaline electrolyte is harmful to eyes and skin, and it may damage clothing upon-contact.

Product Specification X3000SCRPP I #131885

25. Keep away from children. If swallowed, contact a physician at once.

4. APPEND: IEC61951 4.4 Endurance in cycles

Before the endurance in cycles test, the cell shall be discharged at 0.2 1_t A to a final voltage of 1.0 V/cell. The following endurance test shall then be carried out, irrespective of cell designation, in an ambient temperature of 20° C \pm 5° C. Charge and discharge shall be carried out at constant current throughout, using the conditions specified in table 5. Precautions shall be taken to prevent the cell-case temperature from rising above 35° C during the test, by providing a forced air draught if necessary.

NOTE: Actual cell temperature, not the ambient temperature, determines cell performance.

Table 5-Endurance in cycles

| Cycle number | Charge | Stand in Charged condition | Discharge |
|--------------|-------------------------|----------------------------|--|
| 1 | 0.1 C,A for 16 h | None | 0.25 C _₊ A for 2 h 20 min²) |
| 2 to 48 | 0.25 CA for 3 h 10 min | None | 0.25 CA for 2 h 20 min²) |
| 49 | 0.25 C₊A for 3 h 10 min | None | 0.25 CA to 1.0 V/cell |
| 50 | 0.1 C,À for 16 h | 1 h to 4 h | 0.2 C₅Å to 1.0 V/cell |

- It is permissible to allow sufficient open-circuit rest time after the completion of discharge at cycle 50, so as to start cycle 51 at an exact two-week internal. A similar procedure may be adopted at cycles 100, 150, 200, 250, 300, 350, 400 and 450.
- If cell discharge voltage drops below 1.0 V/cell, discharge may be discontinued.

Cycles 1 to 50 shall be repeated until the discharge duration on any 50th cycle becomes less than 3 h at this stage, a further cycle as specified for cycle 50 shall be carried out. The endurance test is considered complete when two such successive cycles give a discharge duration less than 3 h. The number of cycles obtained when the test is completed shall be not less than 500.